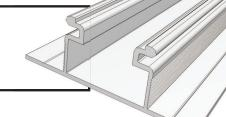

▼Installation Guide

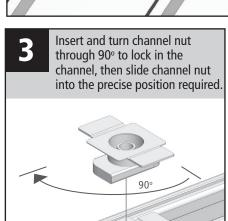
REDtip SwiftRail™ Stitching Method



Stitching Method. A full Structural Survey is required to determine the a suitable installation method. This manual details the Stitching Method.



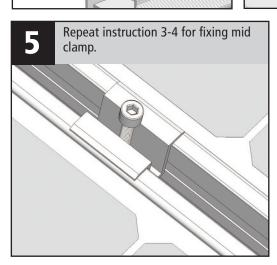
A suitable tec screw should be selected. Screw through the SwiftRail into the steel sheet below. Repeat top and bottom on every 'crown'. Do not over tighten the tec screws as this will cause the threads to strip.

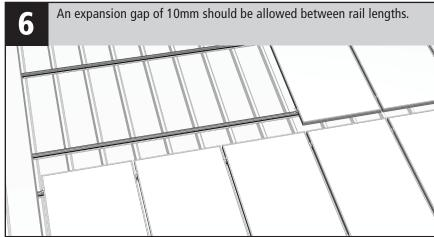


Hand tighten the bolt with an 6mm Allen key to firmly secure the module in place (Nominal 8Nm). Ensure that the clamp fits over the module and the channel nut remains locked in position during tightening.



- *Butyl mastic or similar recommended alternative.
- **Check with the roof manufacturer that the sealing strip or mastic is approved for use.









Visit our website and see how it's done in real time action, by scanning the QR code. You can download QR readers from App Store.